

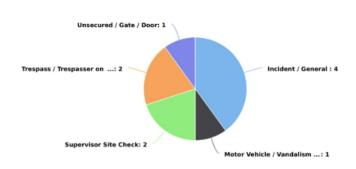


Vallejo Marina Harbor Incident Analysis 08/01/2017 - 10/01/2017

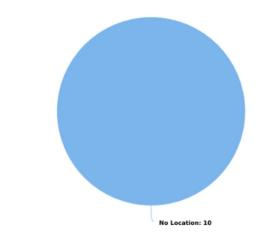
Multi-dimension Overview 08/01/2017 - 10/01/2017



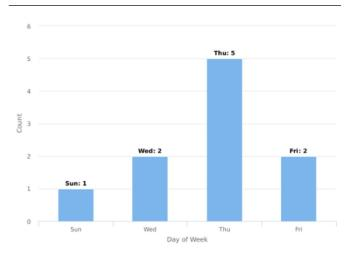
Incident Category



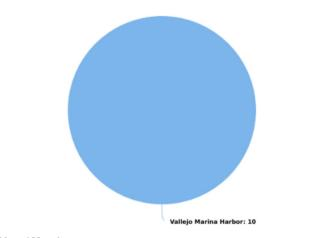
On-Premise Location



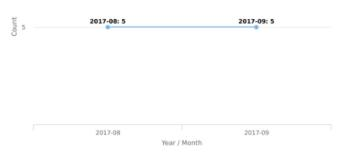
Day of Week



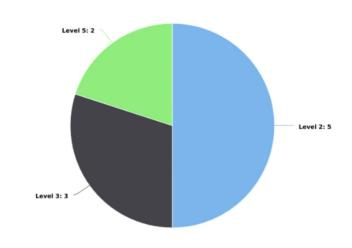
Account



Year / Month



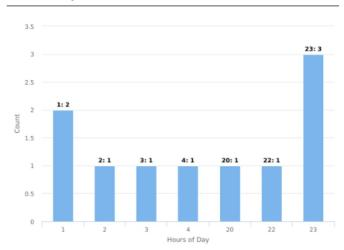
Incident Severity Level (1-5)



Multi-dimension Overview 08/01/2017 - 10/01/2017



Hours of Day



Incident Category by Day of Week



Incident Category	Sun	Wed	Thu	Fri	Total
Incident / General			4		4
Motor Vehicle / Vandalism done to a motor vehicle	1				1
Supervisor Site Check		2			2
Trespass / Trespasser on Site			1	1	2
Unsecured / Gate / Door				1	1
Total	1	2	5	2	10

Incident Category by Month



Incident Category	Aug	Sep	Total
Incident / General	3	1	4
Motor Vehicle / Vandalism done to a motor vehicle		1	1
Supervisor Site Check	1	1	2
Trespass / Trespasser on Site	1	1	2
Unsecured / Gate / Door		1	1
Total	5	5	10

Incident Location by Day of Week



On-Premise Location	Sun	Wed	Thu	Fri	Total
No Location	1	2	5	2	10
Total	1	2	5	2	10

Incident Location by Month 08/01/2017 - 10/01/2017



On-Premise Location	Aug	Sep	Total
No Location	5	5	10
Total	5	5	10